SLU02



LED **UNDERWATER**

Mini underwater recessed wall light which delivers a distinctive light output for directive application or decorative lighting patterns creation. Durable dynamic interaction with the surrounding architectural environment and functional orientation singaling are enhanced by this discretly essential solution.









Material:

316 stainless steel and tempered glass cover

Driver:

Remote 24 Vdc constant voltage driver

Life Time: 50,000 hrs, (L70) @ 25°C

Ambient Temperature : -40 °C ~ 50 °C

IP Rating: 68

IK: 08

Ra : ≥ 80

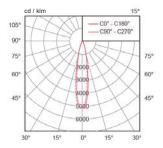
Factory Supplied Cable:

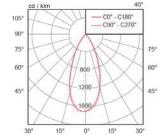
 $2C \times 1 \text{ mm}^2$, L = 3 m

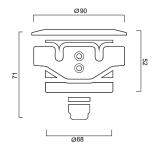
Control: on-off

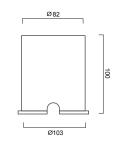
Weight (kg): 0.4 kg











cd / klm	60°	
05°	C90° - C270°	
90°	12	
75°	75	
60°	60	
45°	00 45	
12		
1		

Model	Watt	сст. (к)	Beam Angle	Color	Input (V)
SLU02	4.8W	3000K (380lm)	15°	Stainless steel	24 Vdc
			40°		
			60°		

